EUREKA **S**

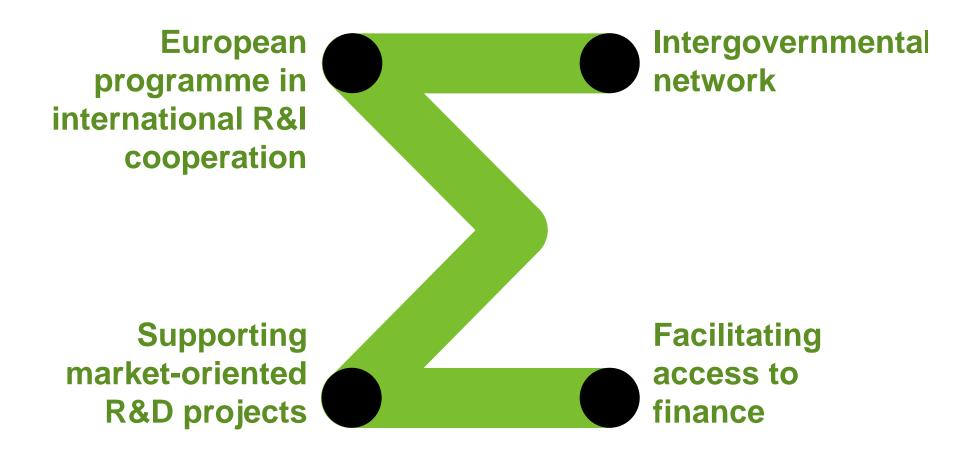
innovation across borders

EUREKA in a glance & SRM 2014-2020

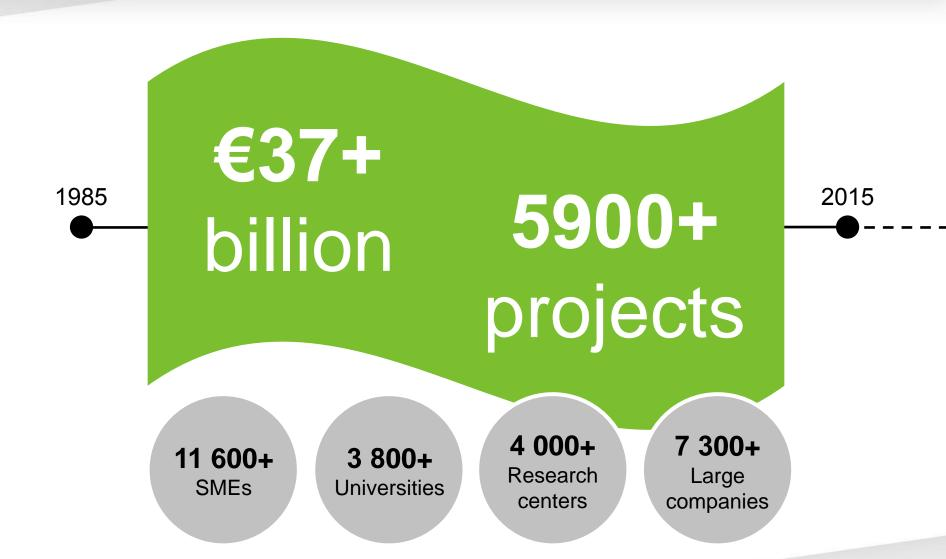
Svatopluk Halada INNOVATION 2016 Prague, December 6-9, 2016

EUREKA is...



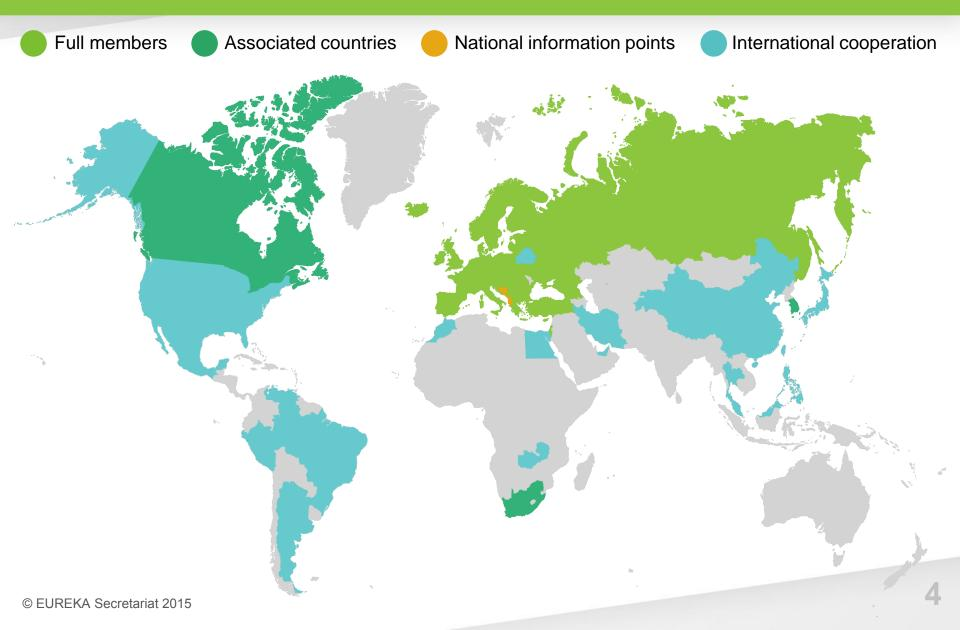


More than €37 billion invested



EUREKA **Z**!

More than 40 EUREKA countries



EUREKA **S**!

EUREKA projects



EUREKA project instruments

EUREKA network projects

No thematic restrictions Short-term projects

Driven by SMEs and academics

EUREKA Umbrellas

Thematic actions supporting to generate EUREKA network projects in certain technological field

EUREKA Clusters

Thematically targeted medium-term innovative projects

Industry driven (Large companies and SMEs)

Eurostars

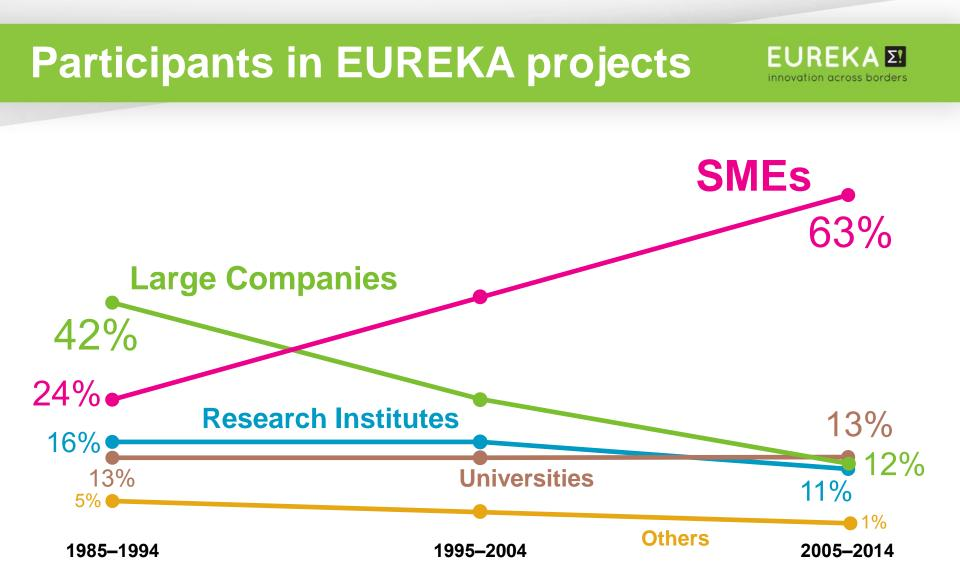
programme

No thematic restrictions

Short-term projects

Driven by R&D performing SMEs

Joint EUREKA-EU programme

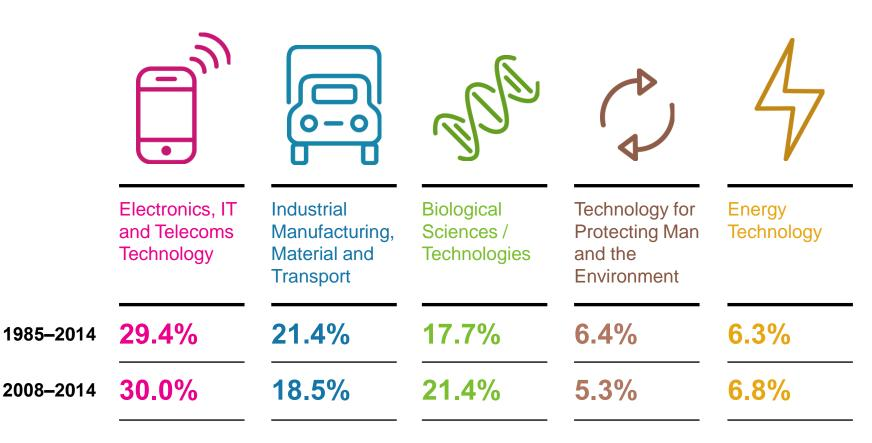


Industry is representing 75% of participants

Data for EUREKA network projects and Eurostars

Technology area





Data for EUREKA network projects and Eurostars

Market area



				C CCCCCCCCCCCCCCCCCCCCCCCCCCCCCCCCCCC
	Industrial Products / Manufacturing	Medical / Health Related	Transportation	Consumer Related
1985–2014	20.2%	20.0%	9.8%	9.5%
2008–2014	19.3%	22.1%	8.6%	8.8%

Data for EUREKA network projects and Eurostars

EUREKA SRM 2014-2020



EUREKA Strategic Roadmap 2014-2020





EUREKA Strategic Roadmap 2014-2020 identifies

Lean governance of the Network

 ✓ increase efficiency and a more appropriate organization, as a whole, that better corresponds to the overarching objective and the current size of the network

EUREKA in the ERA

✓ becoming a leading ERA Innovation stakeholder to contribute for the benefit and stronger innovative position of European industry

EUREKA beyond Europe

✓ going global and smartly and helping companies to internationalise their research and innovation activities

EUREKA E! innovation across borders

www.eurekanetwork.org







Let's go to next presentations

